

Single Operational Amplifier



General Description

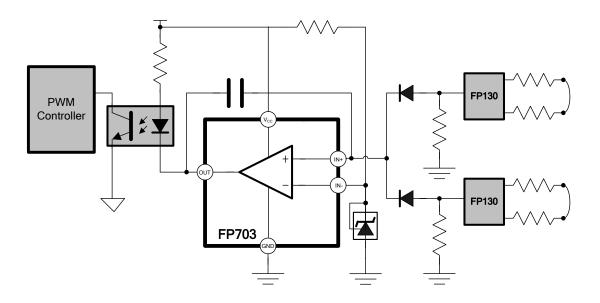
The FP703 is a single chip composed of one op-amp (OPA) with open collector output. It offers space and low cost in many applications such as the secondary feedback control of power supply, AC to DC converter or adaptor.

The FP703 is designed to act as OCP detector with few external components. The circuit diagram for typical application example is shown as below.

Features

- ➤ Wide Operating Voltage from 3.0V~25V
- > Open Collector Output
- > Sink Current up to 20mA
- > Low Input Offset Voltage: 1mV
- > Package: SOT23-5L

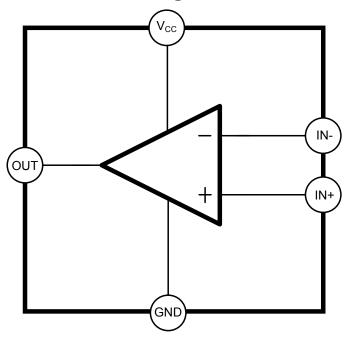
Typical Application Circuit



This datasheet contains new product information. Feeling Technology reserves the rights to modify the product specification without notice. No liability is assumed as a result of the use of this product. No rights under any patent accompany the sales of the product.

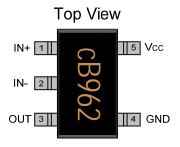


Function Block Diagram



Pin Descriptions

SOT23-5L



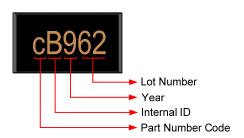
Name	No.	1/0	Description	
IN+	1	I	OPA Non-Inverting Input	
IN-	2	I	OPA Inverting Input	
OUT	3	0	OPA Open Collector Output	
GND	4	Р	IC Ground	
V _{CC}	5	Р	IC Power Supply	

This datasheet contains new product information. Feeling Technology reserves the rights to modify the product specification without notice. No liability is assumed as a result of the use of this product. No rights under any patent accompany the sales of the product.



Marking Information

SOT23-5L



Lot Number: Wafer lot number's last two digits

For Example: 132362TB → 62

Year: Production year's last digit

Internal ID: Internal Identification Code

Part Number Code: Part number identification code for this product. It should be always "c".



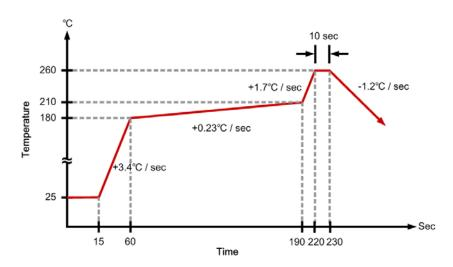
Ordering Information

Part Number	Operating Temperature	Package	MOQ	Description
FP703KR-LF	-20°C ~ +85°C	SOT23-5L	2500EA	Tape & Reel

Absolute Maximum Ratings

Parameter	Symbol	Conditions	Min.	Тур.	Max.	Unit
Input Voltage			-0.3		V _{cc}	V
Differential Input Voltage	V_{ID}				±20	V
Output Voltage					25	V
Output Sink Current					30	mA
Maximum Junction Temperature		SOT23-5L			+150	°C
Thermal Resistance Junction to Ambient	θ_{JA}				+400	°C / W
Power Dissipation	P _D				250	mW
Storage Temperature Range			-65		+150	°C
Lead Temperature (soldering, 10 sec)					+260	°C

IR Re-flow Soldering Curve



Website: http://www.feeling-tech.com.tw

This datasheet contains new product information. Feeling Technology reserves the rights to modify the product specification without notice. No liability is assumed as a result of the use of this product. No rights under any patent accompany the sales of the product.



Recommended Operating Conditions

Parameter	Symbol	Conditions	Min.	Тур.	Max.	Unit
Supply Voltage	V _{cc}		3		25	٧
Operating Temperature			-20		+85	°C

DC Electrical Characteristics

(V_{CC} =12V, T_A = 25°C, unless otherwise noted)

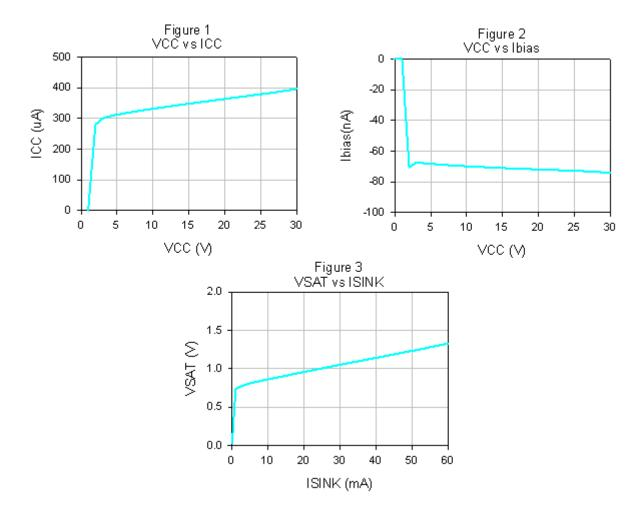
Parameter	Symbol	Conditions	Min.	Тур.	Max.	Unit	
Operating Amplifier							
Input Offset Voltage	V	T _{AMB} =25°C		1	3	mV	
Input Offset Voltage	V _{IO}	$T_{MIN} \leq T_{AMB} \leq T_{MAX}$			5		
Input Offset Voltage Drift	DV _{io}			7		μV / °C	
Input Bias Current	,	T _{AMB} =25°C		-80	-250	- nA	
	l _{ib}	$T_{MIN} \leq T_{AMB} \leq T_{MAX}$			-500		
Large Signal Voltage Gain	A _{vd}			50		V / mV	
Output Sink Current	I _{SINK}	V _{IN-} =0.8V, V _{OUT} =1.2V		30		mA	
Low Level Output Voltage	V _{OL}	V _{IN-} =0.8V, I _{SINK} =20mA		0.9	1	V	
Output Leakage Current	I _{LEAK}	V _{OUT} =25V, V _{ID-} =0.8V		0.1	1	μA	
Total Supply Current							
IC Supply Current	Icc	V _{CC} =25V		0.4		mA	

This datasheet contains new product information. Feeling Technology reserves the rights to modify the product specification without notice. No liability is assumed as a result of the use of this product. No rights under any patent accompany the sales of the product.



Typical Operating Characteristics

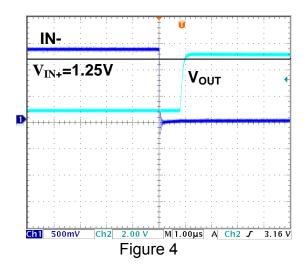
(V_{CC} =12V, T_A =25°C, unless otherwise noted)

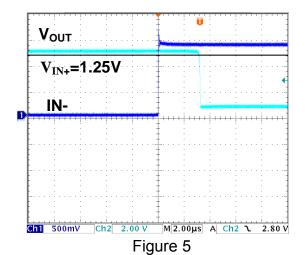


This datasheet contains new product information. Feeling Technology reserves the rights to modify the product specification without notice. No liability is assumed as a result of the use of this product. No rights under any patent accompany the sales of the product.



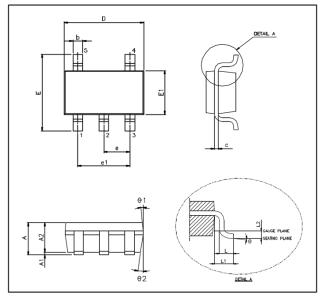
IN- to V_{OUT} Delay Time (T_A=25°C, V_{CC}=12V, R_{OUT}=2K)







Package Outline SOT23-5L



UNIT: mm

Symbols	Min. (mm)	Max.(mm)		
А	1.050	1.350		
A1	0.050	0.150		
A2	1.000	1.200		
b	0.250	0.500		
С	0.080	0.200		
D	2.700	3.000		
E	2.600	3.000		
E1	1.500	1.700		
е	0.950 BSC			
e1	1.900	BSC		
L	0.300	0.550		
L1	0.600	REF		
L2	0.250 BSC			
θ°	0°	10°		
θ1°	3°	7°		
θ2°	6°	10°		

Note:

- 1. Package dimensions are in compliance with JEDEC outline: MO-178 AA.
- 2. Dimension "D" does not include molding flash, protrusions or gate burrs.
- 3. Dimension "E1" does not include inter-lead flash or protrusions.

This datasheet contains new product information. Feeling Technology reserves the rights to modify the product specification without notice. No liability is assumed as a result of the use of this product. No rights under any patent accompany the sales of the product.